# THE EFFECT OF TIKTOK SOCIAL MEDIA INFLUENCER, BRAND IMAGE, AND LIFESTYLE ON PURCHASE INTENTION OF LOCAL SKINCARE PRODUCTS

Komala Sari<sup>\*)1</sup>, Ujang Sumarwan<sup>\*\*)</sup>, Jono M. Munandar<sup>\*)</sup>

\*)Departement of Management, Faculty of Economics and Management, IPB University Jl. Agatis, IPB Dramaga Campus, Bogor 16680, Indonesia \*\*)School of Business, IPB University Jl. Raya Pajajaran, Bogor 16151, Indonesia

#### Article history:

Received 27 April 2023

Revised 29 May 2023

Accepted 26 July 2023

Available online 15 January 2024

This is an open access article under the CC BY license (https:// creativecommons.org/ licenses/by/4.0/)



**Abstract:** This study aims to answer three main objectives. The first is to find out the effectiveness of Tiktok social media influencer endorsements in advertising local skincare products on Tiktok, the influence of Tiktok social media influencers, brand image, and lifestyle on the purchase intention of local skincare products, and managerial implications that can be applied to the local skincare industry. This research was conducted in September and October 2022. The data used in this study came from a questionnaire survey with a Likert scale submitted via a Google form and conducted in Indonesian. Purposive sampling is the selection technique (respondents) used. SEM-PLS is used to process and evaluate data. The survey consisted of 250 respondents, and the findings indicated that each element had a large impact on respondents' intention to purchase local skincare. This research shares an overview and insight that skincare manufacturers can leverage influencer endorsement by using influencers who match the product category they advertise, namely skincare, have good knowledge, an attractive personality, and a positive image.

Keywords: brand image, influencer, lifestyle, purchase intention, tiktok social media

Abstrak: Penelitian ini bertujuan untuk menjawab tiga tujuan utama. Pertama untuk mengetahui efektivitas endorsement influencer media sosial tiktok dalam mengiklankan produk skincare lokal di tiktok, pengaruh influencer media sosial tiktok, Brand Image, dan Life Style terhadap Purchase Intention produk skincare lokal dan Implikasi Manajerial yang dapat diterapkan bagi industri skincare lokal. Penelitian ini dilakukan September dan Oktober 2022. Data yang digunakan dalam penelitian ini berasal dari survei kuesioner dengan skala Likert yang disampaikan melalui Google formulir dan dilakukan dalam bahasa Indonesia. Purposive sampling adalah teknik pemilihan (responden) yang digunakan. SEM-PLS digunakan untuk mengolah dan mengevaluasi data. Survei tersebut terdiri dari 250 responden, dan temuan menunjukkan bahwa setiap elemen berdampak besar pada niat responden untuk membeli perawatan kulit lokal. Penelitian ini memberikan gambaran dan wawasan bahwa produsen skincare dapat melakukan endorsement influencer dengan kriteria influencer berkategori yang sama dengan produk yang diiklannya yaitu skincare, influencer memiliki pengetahuan yang baik, memiliki kerpibadian yang menarik dan citra yang positif.

Kata kunci: brand image, influencer, lifestyle, purchase intention, media sosial tiktok

<sup>1</sup>Corresponding author: Email: komalasariipb@gmail.com

## INTRODUCTION

The development of the TikTok application is an opportunity for entrepreneurs or marketers to promote their products. The social media phenomenon TikTok has become digital marketing, and online businesses do not want to be outdone by competing in marketing their products (Fitri and Dwiyanti, 2021). This is evidenced by the many advertisements that have started to appear as well as online stores that have begun to market their products through Tiktok content. Skincare is one of the most widely advertised products on TikTok.

The development of the beauty industry in the country in 2021 will continue to experience significant growth even in the midst of the COVID-19 pandemic. High consumer demand of up to 70 percent has made Indonesia considered one of the largest skin care markets in the world. Users of beauty products who initially only glanced at decorative cosmetics are now starting to realize that their skin also requires maximum care. This is what makes the popularity of skin care products or skin care began to rise (Sumarwan, 2003). In the future, it is believed that the share of the skincare market in Indonesia still has the potential to grow in line with the growing trend of using skin care. In order to increase brand recognition and assist customers in comprehending the features and benefits of a good or service, advertising endorsers play a crucial role (Hsinkuang Chi et al. 2011). Because they provide interaction with a lot of potential customers quickly and at a lower cost than traditional advertising, influencers in particular have grown to be crucial marketing communication tools (Erkan and Evans, 2016). Given how frequently these social media platforms are used, it is not surprising that influencers have replaced conventional opinion leaders as young consumers' goto information sources, serving as brand ambassadors for a range of products and services (Zhao et al. 2020).

Influencers concentrate on narrowly defined topics (Rahman et al. 2019). Another important element is the product's brand image. Kapferer (2008) defined brand image as the perception and belief that customers have, including how those perceptions and beliefs are reflected in associations that consumers make. The image that a brand creates through its social media influencers encourages brand loyalty and helps to foster strong bonds with its most valuable clients. Consumer impressions of a product's image can be influenced by

influencers, which in turn affects consumers' intentions to buy. This is in line with a study done by Hariyanti and Wirapraja (2018), who claim that using social media and influencer marketing is a suitable marketing technique in the present era. In addition, influencer marketing plays a role in increasing brand awareness and brand image of the product, and the research from Winnie and Wulan (2021), that influencer marketing influences the brand image of Bittersweet by Najla through the Tiktok platform so that consumer confidence in the product increases.

The number of Bittersweet by Najla followers through the TikTok platform is dominated by Generation Z and are female, so this factor can have an influence on consuming the advertisement. Social media influencers according to Solomon (2017) can influence consumer perceptions of products. The higher the consumer perception according to Ateke (2013), the higher the brand image of the product used by influencers. Brands that have a good image can increase consumer confidence in products and brand loyalty.

According to Wang and Tsai (2014), brand image can boost consumers' desire to make a purchase. Despite the rise in popularity of digital influencers as a tool for brand communication in recent years, there is still much to learn about how they can form relationships with their followers that affect how they feel and act toward the products they promote (Jiménez and Sánchez-Fernández, 2019). Influencers are also one of the underlying changes in people's lifestyles. People are increasingly not only seeing testimonial content from products but also personal content displayed by influencers. Mahdia (2018) claims that social media influencers frequently use things that suit their lifestyle and post reviews on social media. Influencers can recommend things that people will want to buy by giving them positive reviews. Social media users unintentionally view celebrities as lifestyle role models because they can draw comparisons between themselves and influencers through social media (Lou and Xie, 2020).

On TikTok's social media channels, influencers produce and distribute material pertaining to particular interests or areas of expertise (such as fashion, food, or beauty). To stay current on news and trends, people and customers with particular interests can follow and communicate with influencers in those sectors. "Lifestyle is a person's lifestyle which is expressed in activities, interests, and opinions" (Sumarwan, 2003). A person's lifestyle can have an effect on their purchasing behavior, which has a comparatively substantial influence. (Hsu and Chang, 2008).

The purpose of this study is to evaluate the efficiency of Tiktok social media influencers in promoting local skincare products on Tiktok, as well as the impact of Tiktok influencers, brand image, and lifestyle on purchase intention for local skincare products, in order to develop managerial implications that can be used by the skincare industry in Tiktok advertising activities. This research is expected to be useful for various parties, especially for business owners can find out the right endorser recommendations so as to increase consumer purchases, for educational institutions can be used as sources of information and as a literature review for further research, for researchers, as information and comparison material to continue the next research.

## **METHODS**

This research was conducted from September 2022 to November 2022. The data used in this study consisted of primary data and secondary data. Primary data were obtained from filling out questionnaires by respondents in the Greater Jakarta area by distributing questionnaires online in the form of a Google form to respondents. Secondary data were obtained indirectly or archival research that contains past events such as journals, books, statistical data, and the internet. The voluntary sampling method was used during the sampling process. The formula from Hair et al. (2006) was used to calculate the number of samples for this study. The minimal sample size for SEM is determined by: (Number of indicators) x (5 to 10 times). This study has a total of 37 indicators, variable influencer has 13 indicators, variable brand image has 9 indicators, variable lifestyle has 9 indicators, and variable purchase intention has 4 indicators, so the number of samples needed is at least 5 x 37 = 180 samples. This study used an instrument in the form of a questionnaire containing a list of research questions, each question on the questionnaire was calculated using a Likert scale and given a scale of 1 (one) to 5 (five). The analytical approach uses Structural Equation Modeling (SEM-PLS).

The development of the skincare industry which continues to increase causes increasingly rapid business competition. Companies must make a strategy in running their business, in order to compete in the market. One way is through the promotion strategy. The development of the TikTok application is an opportunity for entrepreneurs or marketers to promote their products. The social media phenomenon TikTok has become digital marketing, and online businesses do not want to be outdone by competing in marketing their products (Fitri & Dwiyanti, 2021). This is evidenced by the many advertisements that have started to appear as well as online shops that have started to market their products through Tiktok content (Oktavia, 2021).

The many innovations in skincare products, both domestic, Korean, and Western, give consumers many choices to choose skin care products. This makes marketers try to advertise their products as attractively as possible in order to attract the attention of consumers, one of which is by using influencer endorsements. From the background and phenomena described, The hypothesis (Figure 1) proposed in this study is as follows:

- H1: Influencers have a positive and significant effect on Purchase Intention
- H2: Influencers have a positive and significant effect on brand image
- H3: Influencers have a positive and significant effect on lifestyle
- H4: Brand Image has a positive and significant effect on Purchase Intention
- H5: Lifestyle has a significant positive effect on Purchase intention

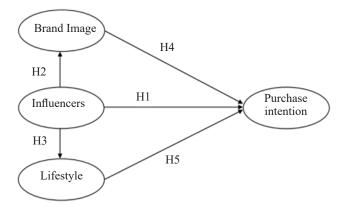


Figure 1. Research model

## RESULTS

#### **Characteristics of Respondents**

The sample in this study are women who live in the Jabodetabek area and actively use the social media TikTok. The total number of respondents in this study amounted to 250 respondents. Questions about the demographic characteristics of the respondents provided included age, domicile, education level, occupation, income, and monthly expenses for skin care. Table 1. Respondent data shows that skin care users

are dominated by respondents who are in the age range of 21-25 years (38.8%) and then 17-20 years (27.6%) the age range according to the majority of TikTok users who are dominated by the young generation. Based on occupation, 42.8% were dominated by private employees, with a level of 5 Bachelor's degree (51.2%). Furthermore, based on income per month, it is dominated by the range of IDR 3,000,000- IDR 5,000,000 (30.8)%. Spending per month for skincare purposes is dominated by the range of IDR 100,000 to IDR 500,000 (39.2%). The characteristics of each demographic are shown in Table 1.

Characteristics Information Total Percentage (%) 17-20 Years Age 69 27.6 21-25 Years 97 38.8 26-30 Years 63 25.2 31-35 Years 16 6.4 36-40 Years 5 2 Domichile DKI Jakarta 70 28 44.4 Bogor 111 Depok 20 8 32 Tangeran 12.8 Bekasi 17 6.8 Education High School 100 40 9 Diploma 3.6 Bachelor 51.2 128 4.4 Master 11 Doctor 2 0.8 Students 97 38.8 Work Private Employees 107 42.8 4 **Civil Servants** 1.6 Entrepreneurs 10 25 6.8 Others 17 25.2 Monthly Income <Rp 1,000,000 63 Rp 1,000,000 - Rp 3,000,000 77 30.8 Rp 3,000,000 - Rp 5,000,000 56 22.4 Rp 5,000,000 - Rp 7,000,000 38 15.2 >Rp 7,000,000 6.4 16 Monthly Income Rp 100,000 - Rp 500,000 98 39.2 (for Skincare) Rp 500,000 - Rp 1,000,000 87 34.8 Rp 1,000,000 - Rp 1,500,000 17.2 43 Rp 1,500,000 - Rp 2,000,000 13 5.2 >Rp 2,000,000 9 3.6

#### Table 1. Characteristics of respondents

## SEM Analysis of PLS Social Media Influencer Tiktok, Brand Image, Life Style Against Purchase Intention

The study's latent variables consisted of four variables, Tiktok social media influencers, brand image, and lifestyle against purchase intention. Both the inner and outside models the structural model and the measurement model were assessed in order to carry out the test.

### **Measurement Model Evaluation (Outer Model)**

The parameters of the measuring model (or outer model) are evaluated by assessing the reliability of the convergence. The convergent validity test is supported by the loading factor value and Average Variance Extracted (AVE). A summary of the conclusions based on data processing with the help of the Smart PLS program can be seen in some of the outer model photographs. Figure 2 displays the findings from the examination of the first outer model.

According to the outcomes of the model estimation in Figure 2, the indicators already have a loading factor value >0.7, which suggests that all of the indicators in the study may be declared to be legitimate for measuring the variables. The average variance extracted (AVE) value for each variable as well as the loading factor value for each indicator will be examined during the convergent validity test. A variable's condition is deemed to be true if its AVE value is higher than 0.50. With this score, the variance indication can be explained by at least 50%. Table 2 demonstrates that the AVE value is greater than 0.5, indicating that each of the used indicators has a very high validity value. The discriminant validity test comes next. The AVE square root value and the correlation between the constructs, as indicated in Table 3, can be compared to perform the discriminant validity test.

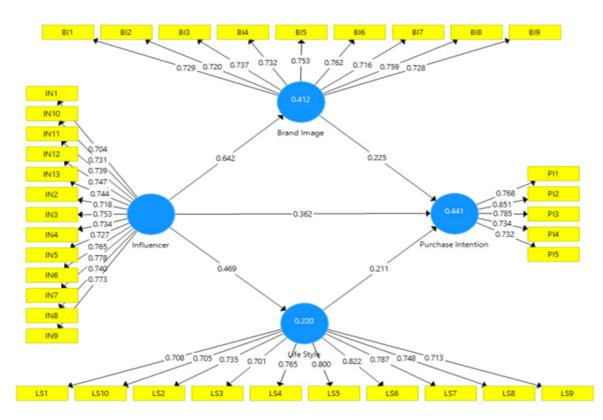


Figure 2. Hasil outer model

Variable	Average Variance Extract (AVE)	Information
Influencer	0.656	Valid
Brand Image	0.579	Valid
Lifestyle	0.644	Valid
Purchase Intention	0.700	Valid

3) demonstrate that the model utilized in this study satisfies the requirements for discriminant validity. All variables have values for the correlations to other latent variables as well as the square roots of the average variance extracted (AVE). The reliability test was then conducted. The standards used to evaluate dependability include Cronbach's alpha and composite reliability. In Table 4, it can be seen that based on the value of Cronbach's alpha the latent variable used is reliable because it is more than 0.7. composite reliability results have an overall value >0.6. so that it can be said that all variables in this study have good reliability and are fulfilled.

## Evaluation of Assessment on the Structural Model Test (Inner Model)

By examining the R2 value for each endogenous latent variable, one may use the SmartPLS tool to assess the structural model's predictive power (Ghozali and Latan, 2015). The R2 values demonstrate how the independent variables have an impact on the dependent variable. The Table 5 shows the outcomes of this calculation of R2. The R-Square value on the influence of influencers on brand image is 0.412. According to this statistic,

#### Table 3. Validity Discriminant Test

with other factors having a 58.8% influence. The lifestyle influence of influencers has an R-squared value of 0.220. According to this statistic, influencers have a 22% influence on lifestyle, with other factors having a 78% influence. The influence of influencers, brand image, and lifestyle on purchase intention has an R-squared value of 0.441. According to this statistic, 44.1% of purchase intentions are influenced by influencers, brand perception, and lifestyle, while the remaining 55.9% are influenced by factors not covered by this study.

Indonesian Journal of Business and Entrepreneurship,

Vol. 10 No. 1, January 2024

# **Hypotheses Testing**

A partial effect significance test is carried out as part of the testing of the hypothesis. Each of these tests aims to support the research idea. The significance test is used to look at how the independent factors affect the dependent variable. The test findings show that if Ho is rejected, the independent variable has no effect on the dependent variable, and if Ho is neither rejected nor accepted, the independent variable has no effect on the dependent variable. A significant score of 5% results in neither acceptance nor rejection of Ho.

Table 5. Valuaty Discriminant Test						
Variable	Brand Image	Influencer	Lifestyle	Purchase Intention		
Brand Image	0.737					
Influencer	0.642	0.743				
Lifestyle	0.406	0.469	0.750			
Purchase Intention	0.543	0.605	0.472	0.775		

## Table 4. Reliability test

Variable	Composite Reliability	Cronbach's Alpha
Brand Image	0.915	0.895
Influencer	0.941	0.932
Lifestyle	0.927	0.913
Purchase Intention	0.883	0.834

## Table 5. R- Square

Variable	R Square		
Brand Image	0.412		
Lifestyle	0.220		
Purchase Intention	0.441		

Based on the test results, if Ho is not rejected or accepted, it is decided that the independent variable has no impact on the dependent variable. If Ho is not rejected or accepted, it is decided that the independent variable does not have an impact on the dependent variable. A significant score of 5% results in neither acceptance nor rejection of Ho. The significance test's findings can also be used to determine how closely the independent and dependent variables are related. The direction of the relationship can be determined by using the first sample value of each impact connection. The independent variable's effect on the dependent variable is positive and unidirectional if the influence relationship's direction is positive; however, if the initial sample is negative, the independent variable's effect on the dependent variable is in the opposite direction. The image depicts the estimation outcomes of the model used in this study as a guide for testing the hypothesis (Figure 3).

Table 6 is the result of bootstrapping using the SmartPLS program. The original sample is an unstandardized beta score that is used to see the predictive nature of the independent variable to the dependent variable. Beta scores can be positive or negative (Hartono and Abdillah, 2016). Ghozali and Latan (2015) also state that an indication of whether a hypothesis is supported or not can be seen from the p-value. P-value was tested with a significance level of 5%. The hypothesis is declared significant if the t-statistic is more than 1.96.

Hypothesis testing is done by comparing the significance level (sig) with the error rate = 5%. Based on Table 6 the results can be interpreted as follows: According to the first theory, purchase intention is positively influenced by influencer variables. The first hypothesis has a hypothesis value of 3.369 (>1.96) and a p-value of 0.001 (0.05). Since the original sample had a positive value of 0.362, it may be concluded that there is a positive or unidirectional relationship between the influencer variable and the purchase intention variable. According to these findings, the buy intention variable value will increase by 0.362 if the influencer variable value grows by the same amount. As a result, it can be said that hypothesis 1 is accepted.

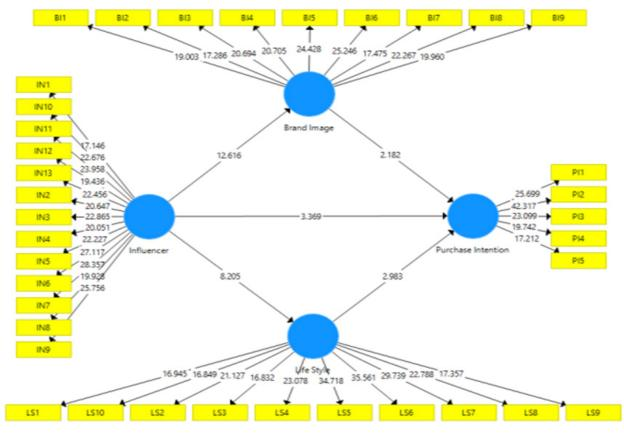


Figure 3. Estimated Model PLS (Bootstrapping)

Table 6. Hypotneses testing				
Hypotheses	Original Sample	T-Statistic	P-value	Information
Influencer $\rightarrow$ Purchase Intention	0.362	3.369	0.001	H1 Accepted
Influencer $\rightarrow$ Brand Image	0.642	12.616	0.000	H2 Accepted
Influencer $\rightarrow$ Lifestyle	0.469	8.205	0.000	H3 Accepted
Brand Image $\rightarrow$ Purchase Intention	0.225	2.182	0.030	H4 Accepted
Life Style $\rightarrow$ Purchase Intention	0.211	2.983	0.003	H5 Accepted

Table 6. Hypotheses testing

The analysis of this study's findings demonstrates that purchase intention increases in direct proportion to the perceived worth of influencers in the eyes of active TikTok users in the Jabodetabek region. According to Kotler (2016), consumers take influencers into account when choosing which products to buy. The findings of this study support (Jiménezcastillo & Sánchezfernández, 2019) findings that digital influencers can affect followers' consumer behavior by influencing followers' perceptions, assessments, and purchase intentions regarding recommended brands.

Testing a second hypothesis According to the second hypothesis, the influencer variable improves brand perception. The second hypothesis has a statistical value of 12.616 (>1.96) and a p-value of 0.000 (0.05). Since the original sample had a positive value of 0.642, it may be concluded that there is a positive or unidirectional link between the influencer variable and the brand image variable. According to these findings, the brand image variable value will increase by 0.642 if the influencer variable value does. As a result, it can be said that hypothesis 2 is accepted.

According to the analysis's findings, the more the influencer's perceived worth is among active TikTok users in the Jakarta Region, the better the brand image of the products they support, and vice versa. Influencers participate in a process of value creation that raises consumer awareness of the utility and worth of brands (Jiménezcastillo & Sánchez-Fernández, 2019). Solomon (2017) said that product endorsers on social media have the power to affect how consumers view their offerings. The findings of this study are consistent with research (Agustina & Sari, 2021) demonstrating how the TikTok platform acts as an influencer for influencer marketing to affect the Bittersweet by Najla brand image.

Testing of the third hypothesis, According to the third theory, the Influencer variable has a favorable impact on lifestyle. The third hypothesis has a statistical value of 8.205 (>1.96) and a p-value of 0.000 (0.05). Since

the original sample had a positive value of 0.469, it may be concluded that there is a positive or unidirectional link between the influencer variable and the living style variable. According to these findings, the living style variable value will increase by 0.469 if the influencer variable value increases by 0.469. As a result, it can be said that hypothesis 3 is true. The analysis of this study's findings demonstrates that the greater the influencer's perceived worth is among active TikTok users, the better the user's lifestyle will be, and vice versa. At a time when the use of social media is increasingly widespread in society, especially TikTok, influencers are one of the underlying reasons for changing people's lifestyles. They tend to see influencers as role models when it comes to lifestyle. The results of this study are in line with the research of Zohrah & Yusuf, 2018) which shows that beauty influencers affect the lifestyle of female students.

The fourth hypothesis is being tested. The brand image variable is said to have a favorable impact on purchase intention, according to the fourth hypothesis. The statistical value of the fourth hypothesis is 2.182 (>1.96), and its p-value is 0.030 (0.05). Since the original sample had a positive value of 0.225, it may be concluded that there is a positive or unidirectional relationship between the brand image variable and the purchase intention variable. According to these findings, the purchase intention variable value will increase by 0.225 for every 0.225 increase in brand image variable value. As a result, it can be said that hypothesis 4 is accepted.

According to the analysis's findings, consumers are more likely to purchase skincare goods when their brand image worth is higher in the thoughts of active TikTok app users. The opposite is also true. In other words, people are more likely to purchase a product they perceive as having a positive brand image. According to (Wang & Tsai, 2014), brand image does enhance consumers' propensity to buy. This study supports Wahyuni and Suparna's (2014) assertion that brand image influences consumers' decision to purchase fake bag products in Denpasar City favorably. This study supports (Hermanda et al. 2019a), which found a substantial positive association between brand image and purchase intention.

Evaluation of the fifth hypothesis, buying intention is positively impacted by a variable lifestyle. The statistical value of the fifth hypothesis is 2.983 (>1.96), with a p-value of 0.003 (0.05). The link between the lifestyle variable and the purchasing intention variable is positive or unidirectional because the original sample has a positive value of 0.211. These findings suggest that if the lifestyle variable's value rises by 0.211, the purchasing intention variable's value will rise by 0.211 as well. As a result, it can be said that hypothesis 5 is accepted.

The analysis of this study's findings shows that users of the TikTok program have higher purchase intentions when their active users' lifestyle values are better, and vice versa. According to Rosif et al. (2015), lifestyle is a component of consumer behavior and will, to some extent, influence the decisions that customers make while making actual purchases. Through measuring customer interests, activities, and attitudes, his research demonstrates that consumer lifestyles have a favorable impact on purchasing decisions.

### **Managerial Implications**

Based on the results of the research and discussion that has been carried out, views are obtained about things that can influence the intention to purchase skincare products for Tiktok application users in the Jabodetabek Region. The factors that are proven to be able to influence the purchase intention of skin care products in this study are influencers, brand image, and lifestyle. In this era, shopping on social media has become very common and much liked by the public. Shopping online on social media is seen as much easier, more practical, and more effective. This has caused many entrepreneurs to promote/ offer their products on social media, one of which is the TikTok platform. In order for the promotions carried out to be delivered on target and effectively, producers need to choose the right influencers to promote their products. Influencers who match the products offered will be able to build a good brand image of a product in the minds of the public. In addition, influencers are also able to effectively influence the lifestyle of social media users. This is because social media users tend to follow what influencers are doing.

In addition to considering influencers that are suitable for the product, consumers also consider the brand image of a product before making a purchase. This underlies the importance of producers to build a good image of their products. It is also important to maintain product quality, and innovate and develop products to meet the increasingly diverse needs of consumers, especially in terms of skin care products. The skin care products offered should also be diverse and varied according to the skin type and consumers' lifestyle. Lifestyle has been proven to influence consumer buying interest in skincare products. Offering products accompanied by providing various beauty tips will be able to attract more attention and interest from consumers. With the beauty tips provided, consumers who have similar skin problems will be moved to try the products and tips provided.

Managerial implications based on research results show that skincare manufacturers must continue to innovate by making skincare products that suit consumers' lifestyles while remaining price-oriented. produce the highest quality products with elegant packaging and affordable prices. Skincare manufacturers can endorse influencers with influencer criteria in the same category as the advertised product, namely skincare, influencers have good knowledge, an attractive personality, and a positive image.

### **CONCLUSIONS AND RECOMMENDATIONS**

### Conclusions

The characteristics of the respondents who are active users of the social media TikTok, the time spent playing TikTok per day is 6 to 9 hours, for users aged 17-25 years. Occupations that dominate private employees and students with an average monthly skincare expenditure of Rp. 500,000 per month. Respondents like influencers who have good public speaking skills and have the same skin problems as respondents. The results of the study show that influencers are able to advertise products effectively on TikTok, this proves that influencers can attract consumers through their TikTok videos to make purchases of products. Influencers have a significant effect on brand image, lifestyle and interest in buying skincare products on TikTok, apart from being influenced by influencers, brand image, and lifestyle have a significant effect on consumer buying interest.

#### Recommendations

Recommendations for further research are that this research focuses on Tiktok social media influencers. in future research it can analyze other features in the Tiktok application such as the Tiktok shop and hashtags in Tiktok, in addition to comparing influencers from various social media and specifying one influencer name specifically so that it can be seen which influencers with the characteristics preferred by consumers and social media are the most effective for use in product promotion so as to enhance brand image and create buying interest. It is hoped that further research can be developed with a wider coverage area of respondents and using other influence variables that have not been used in this study, as well as the influence of gender, especially men, in purchasing skincare products. The object of research only focuses on the social media TikTok, which is only one social media out of many other social media such as Facebook, YouTube, Instagram, etc. Then the research object chosen is only women.

**FUNDING STATEMENT:** This research did not receive any specific grant from funding agencies in the public, commercial, or not - for - profit sectors.

**CONFLICTS OF INTEREST:** The authors declare no conflict of interest.

### REFERENCES

- Ambarwati M, Sunarti, Mawardi M. 2015. Pengaruh citra merek terhadap minat beli (survei pada mahasiswa Universitas Brawijaya Yang Menggunakan Pasta Gigi Pepsodent). Jurnal Administrasi Bisnis S1 Universitas Brawijaya 25(1): 86141.
- Annur C. 2020. Indonesia jadi pasar kedua terbesar tiktok di dunia pada 2020. https://databoks. katadata.co.id/datapublish/2021/09/29/ indonesia-jadipasar-kedua-terbesar-tiktok-didunia-pada-2020.
- Chi H, Yeh HR, Tsai YC. 2011. The influence of perceived value on consumer purchase intention : the moderating effect of advertising endorser. *Journal of International Management Studies* 6(1):1–6.
- Choi SM, Rifon NJ. 2010. Understanding the acceptance of mobile sms advertising among young chinese

consumers. *Psychology & Marketing* 30(6): 461–469. https://doi.org/10.1002/mar

- Erkan I, Evans C. 2016. The influence of eWOM in social media on consumers' purchase intentions: An extended approach to information adoption. *Computers in Human Behavior* 61:47–55. https://doi.org/10.1016/j.chb.2016.03.003
- Evans JN, Phua J, Lim J, Jun H. 2017. Disclosing instagram influencer advertis ing: the effects of disclosure language on advertising recognition, attitudes, & behavioral intent. *Journal of Interactive Advertising* 17(2): 138–149. https:// doi.org/10.1080/15252019.2017.1366885
- Fitri AI, Dwiyanti SAI. 2021. Efektivitas media tiktok dan influencermendongkrak penjualan lippie serum raeccadipandemi Covid19. Jurnal Ekonomi Dan Bisnis (EK&BI) 4(1): 345–353. https://doi.org/10.37600/ekbi.v4i1.210
- Hair JFJ, Black W, Babin B, Anderson R, Tatham RL. 2006. *Mutivariate Data Analysis*. Volume ke-31.
- Hariyanti NT, Wirapraja A. 2018. Pengaruh influencer marketing sebagai strategi pemasaran digital era moderen (sebuah studi literatur). *Jurnal Eksekutif* 15(1):133–146.https://doi.org/10.15642/ manova.v1i2.350
- Hsinkuang Chi, Yeh HR, Tsai YC. 2011. The influences of perceived value on consumer purchase intention : the moderating effect of advertising endorser. *Journal of International Marketing* 6(1):1-6.
- Hsu J, Chang K. 2008. Purchase of clothing and its linkage to family communication and lifestyles among young adults. *Journal of Fashion Marketing and Management* 12(2):147–163. https://doi.org/10.1108/13612020810874854.
- Kapferer J. 2008. The New Strategic Brand Management: Creating and Sustaining Brand Equity Long Term Kogan Page Series New Strategic Brand Management: Creating and Sustaining Brand Equity Series. London: Kogan Page.
- Kotler P, Keller KL. 2016. *Marketing Management* (15th editi). UK: Pearson Education.
- Jiménez-castillo D, Sánchez-fernández R. 2019. International Journal of Information Management The role of digital in fl uencers in brand recommendation : Examining their impact on engagement, expected value and purchase intention. *International Journal of Information Management* 49(July): 366–376. https://doi. org/10.1016/j.ijinfomgt.2019.07.009